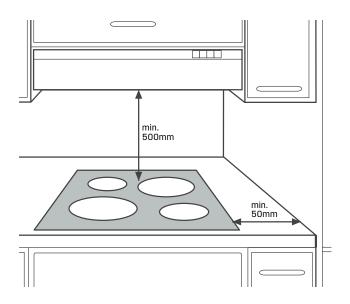
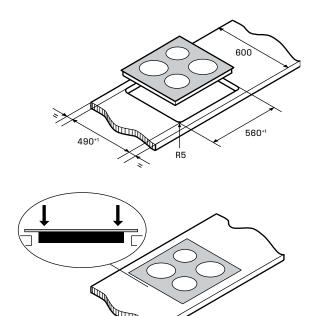


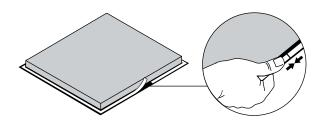
## **60cm Electric Cooktops**

WHC633BE, WHC643BE



NOTE: The clearance must meet or exceed the minimum recommended for both the rangehood and cooktop. Refer to the rangehood installation manual.







## WARNING

Surface temperatures of base exceed 95°C, under bench access must be restricted by use of non-combustible barrier on installation

Product WxDxH (mm)	590 x 520 x 51
Cut-out WxD (mm)	560 x 490

## **IMPORTANT**

These dimensions are a guide only. All measurements are in millimetres (mm). For complete installation instructions, refer to the manual provided with product.

 $@\ 2024\ Electrolux\ Home\ Products\ Pty\ Ltd.\ ABN\ 51\ 004\ 762\ 341.\ WHS\_DIM\_AspireRange\_ElecCooktops\_60\_Jul24$