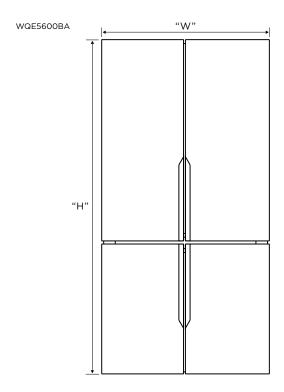
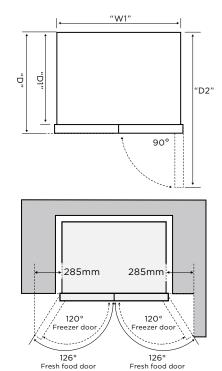


Large French door





When positioned in a corner area, spacing of at least 285mm on the hinge side will allow the doors to open enough to enable the removal of bins and shelves.

Installation options for optimal aesthetics:

Minimum side clearance kitchen cabinet

Fridge body must sit 10mm proud of kitchen cabinetry.

Minimum cabinetry opening (WxDxH) : 900mm x 649mm x 1800mm

Front of fridge body in line with kitchen cabinet

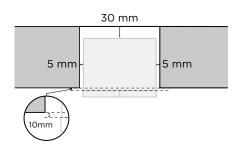
Side clearance must be 25mm either side of fridge body, to have the fridge doors siting proud of the kitchen cabinetry.

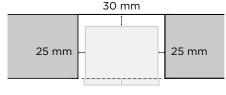
Minimum cabinetry opening (WxDxH): 940mm x 659mm x 1800mm

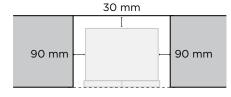
Fridge door flush with the cabinetry

Side clearance must be 90mm either side of the fridge, to have the fridge doors siting flush with the kitchen cabinetry.

Minimum cabinetry opening (WxDxH) : 1070mm x 741mm x 1800m







Please note: Top gap all 5 mm.

Dimensions	Product Height	Product Width	Product Depth	Product Depth (Door Open)
WQE5600BA	1795	896	726	1104

Door Flush (Depth include product doors)	Side - both	Тор	Behind	Cabinet Flush	Side - both	Тор	Behind
WQE5600BA	90	5	30	WQE5600BA	25	5	30

IMPORTANT

These dimensions are a guide only. All measurements are in millimetres (mm). For complete installation instructions, refer to the manual provided with product. © 2022 Electrolux Home Products Pty Ltd. ABN 51 004 762 341. W_DIM_WQE5600BA_Aug22